



User manual

Thank you for purchasing this product.

Please read this user's manual carefully before using this product.

There is a guarantee certificate at the end of this document, so please make sure to store it in a safe place.

PLEASE READ BEFORE USING

- Please use the specified battery.
- •If you notice any smoke, offensive smell, abnormal heat coming from the product, turn off the power and stop using it immediately
- •Do not use this product if you find any problems with it, including any damages, faults, deformities, etc.
- Do not use this product with wet hands.
- This product is not waterproof specification. Do not use at the humid place such as bathroom. Burn and electric shock may happen.
- If the skin get abnormal, stop using it and please consult doctor or contact our company.
- The people applicable to below notice <Please confirm>, do not use this product.
- Do not decompose and transform, breakdown and damage will happen.

\triangle

- •Please avoid using on the weakness portion.
- Do not drop down and hit for purpose.
- •When don't use this product for a while, please take off the battery from the device.
- Please do not use these things to clean this product, diluent, essential oil, containing drugs, cleaning agents, water etc.

(Please confirm)

This product measures with weak current. (It is very weak and not giving a stimulus to the body. It has no effect on pregnant women and fetuses)

People who use medical electronics, do not use this product.

*They may have cause the error.

Function intoroduce

This product is checking the skin and supporting Skin care at the home.

The results can be seen at the momen

It is easy to see skin condition with large numbers and emoji. The screen turned red and green based on the results.

Measure level of moisture and oil contents

This product can measure only pushing to skin, the level of moisture and oil contents with %.

Measure skin elasticity

The product measure about smooth textured skin and firm skin The result shows in 3 levels.



Save the data automatically

This product save the data 10 times automatically. The past results can see pushing the data check button. It is possible to see the change of skin condition firmly.

Checking fluorescent agent with black light

Fluorescent agent is not good for skin.

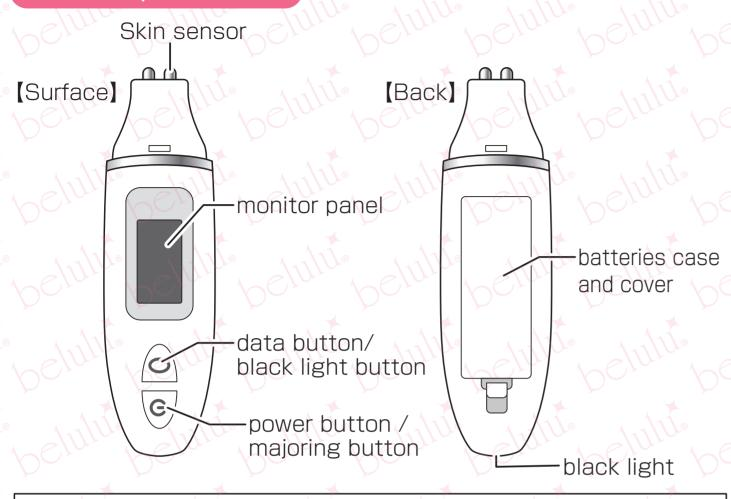
The cosmetics contains fluorescent agent will get lighting up when the black light is applied.





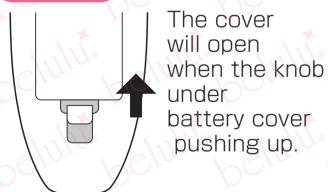
Product Specifications

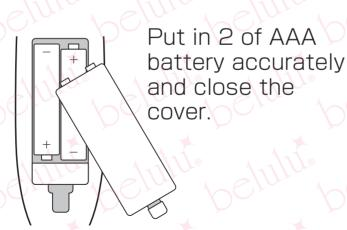
%It changes without notice



Size: H122×W34D25mm Weight:37g(without battery) Using battery: AAA battery×2 Recommend temperature/humidity: 5° C~40°C/under 70%

Battery






The battery remain display is in right below. Please change the battery when remain is 0.

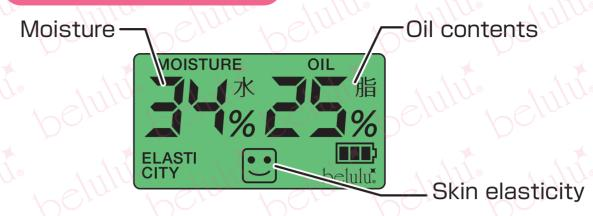








Monitor panel display

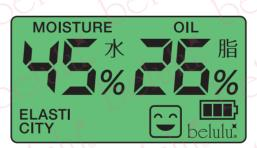


do pelulu		oehis huhi
Skin condition	The texture is disturbed and the firmness is lost	The texture is good condition and the firmness with plump

(Skin condition and display coloring)

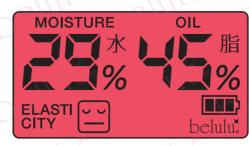
The monitor turned red or green by judgment the level of moisture and oil content, elasticity, firmness.

*The picture of below is example, the monitor will change by skin condition.



This is ideal skin condition.

Please trying the care according to skin conditions.



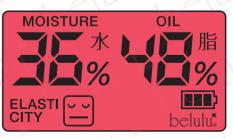
This is internal dryness.

Please moisturize thoroughly and do not clean the oil too much.



This is dryness

Please moisturize thoroughly and cover the skin by using cream prevent evaporation.

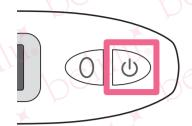


This is oily.

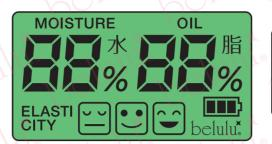
Please take off the oil moderately and moisturize with skin toner

Measuring the skincondition


To get accurate the results, the below is required Room temperature with no sweating no makeup please avoid to measure on body hair.



Take off the cap and turn on the device

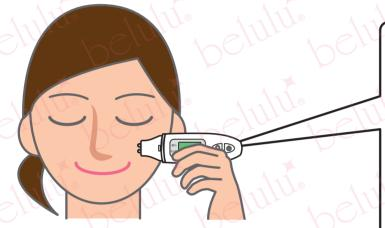


②The monitor panel begins turn red and green



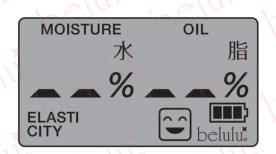


3The monitor panel has lights out, it means possible to measure



4The device applied to skin and waiting 5 seconds.

Measuring is finish with the sound 'pi-'

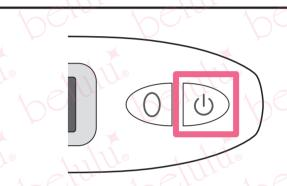


The line is spinning clockwise when this product majoring the skin condition.



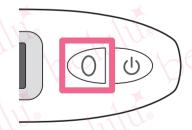
Weakness pushing to skin or dividing early from skin cause error.

Please push the power button and try again.



How to turn off the product is to push the power button over 3 seconds.

How to see the past data



①Please turn on the product and then push the data button



②The 1st data will be displayed with light



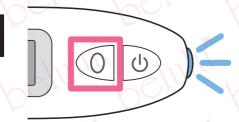
3The data changes pushing the data button, from newest to oldest. (Max 10 data)



this product save exceeding 10 cases, it will overwrite from the oldest.

When

Black light

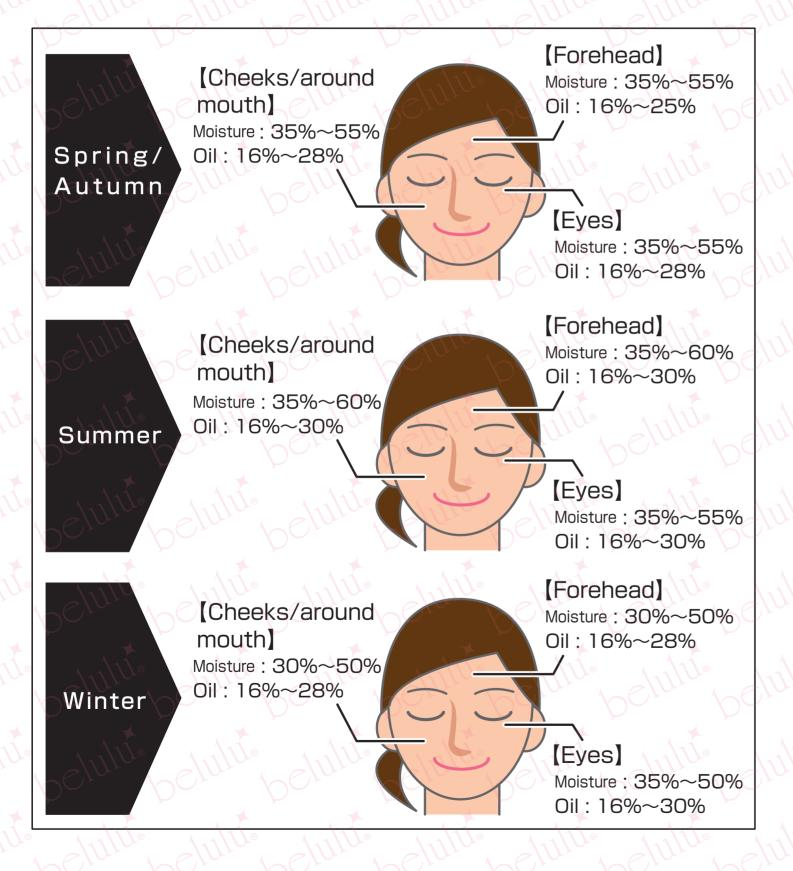


- ①Black light will be lightning up when pushing light button with the product has to turn on, and finished measuring
- ②Appling the light to the cosmetics wants to know containing fluorescent agent
- 3 Pushing light button over 3 seconds, the product will turn off.

[Indication of balance of moisture and oil content]

The ideal balance is moisture: oil=8:2 and moisture is 40~50% Skin trouble will happen when the balance disturb. It is the good way to know skin condition, and caring correctly.

The number changes environment (season, temperature, humidly) The tendencies are summer is oily and winter is dryness.



After using

- Press the power button to turn it off.
- •If this product is duty, use a dump cloth to clean it and keep clean.
- •Avoid storing in places with high temperatures, high humidity, or under direct sunlight, as well as places that are highly dusty or within the reach of children.
 - Regardless of the number of times that this product has been used, if a repair request is made 3 months after the date of purchase, the customer shall be liable for the return postage fee.
 - Outside of the guarantee period, if after diagnosis we consider that repairing this product would be feasible, you may request for such a repair to be executed subject to repair fee.

Please feel free to contact us. TEL: +81-45-341-3251 E-mail: shop@kireido.com

This document promise to make the following repairs based on the following conditions. If you were to encounter a fault within the time period specified below from your date of purchase, you may make a repair request on presentation of this document.

(Repair policy)

- 1. We would be happy to make repairs if a fault is encountered under normal usage based on the instructions given in this user's manual.
- 2. Repair requests for faults that have occurred during this product guarantee period may be made by presenting this product and this document.
- 3.Even if this product is still under the guarantee period, repairs would be chargeable under the following circumstances.
- a. For any fault or damage caused by incorrect use, unauthorized repair, or reassembly of this product.
- b. For any fault caused after purchase during transit, transportation, or due to this product falling to the ground.
- c. For any fault or damage caused by fire, earthquake, lightning, or any other natural disaster, as well as any public hazard or abnormal voltage.
- d. If this document is not presented when requesting the repair.
- e.If this document does not include the customer's name, date of purchase, or if this information has been rewritten over the top.
- 4. This document is valid in Japan only.
- •When purchasing by mail order, it does not matter if this document does not include the purchase date or store stamp, as customer's information and purchase histories are generally managed by the store.
 - However, your order number will be required when making an inquiry or requesting a repair, so please make sure to make a note of your order number in a safe place.
- Outside of the guarantee period, if after diagnosis we consider that repairing this product would be feasible, you may request for such a repair to be executed subject to repair fee.